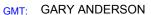


MONTHLY MEMBERSHIP PROGRESS REPORT

District 10

Results as of: 3/31/2014

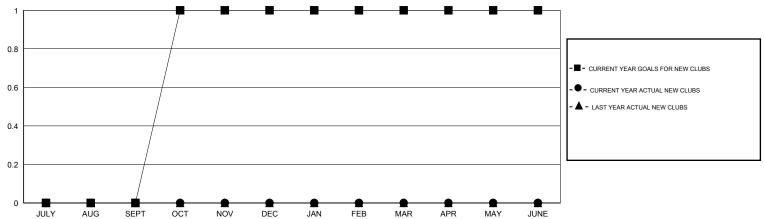


LOCATION MICHIGAN

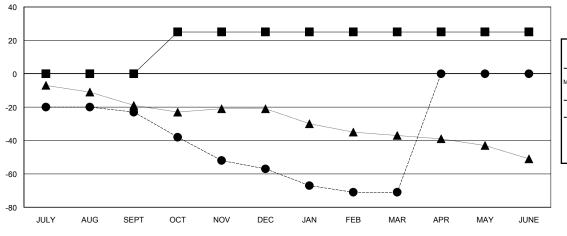
 $\mathsf{GMT}\;\mathsf{CA}\;1$

		Clubs					Members		
RESULTS FOR 2013-2014					RESULTS FOR 2013-2014				
QUARTER	NEW CLUB GOAL	ACTUAL NEW CLUBS	ACTUAL DROPPED CLUBS	ACTUAL NET GAIN/ LOSS	QUARTER	NEW MEMBER GOAL	ACTUAL TOTAL MEMBERS ADDED	ACTUAL DROPPED MEMBERS	ACTUAL NET GAIN/ LOSS
JULY/AUG/SEPT	0	0	0	0	JULY/AUG/SEPT	0	26	49	-23
OCT/NOV/DEC	1	0	1	-1	OCT/NOV/DEC	25	15	49	-34
JAN/FEB/MAR	0	0	0	0	JAN/FEB/MAR	0	43	57	-14
APR/MAY/JUNE	0	0	0	0	APR/MAY/JUNE	0	0	0	0

GOALS AND ACTUAL NEW CLUBS CUMULATIVE







-■-	CURRENT YEAR GOALS FOR NEW
MEMB	EDS.

- CURRENT YEAR ACTUAL MEMBERS

- ▲ - LAST YEAR ACTUAL MEMBERS

DROPPED CLUBS: 1	
DROPPED MEMBERS	
DECEASED	19
CLUB CANCELLED	11
OTHER	125
TOTAL	155

34 CLUBS OF 60 ADDED 1 OR MORE NEW MEMBERS	GENDER DISTRIBU MALE FEMALE	TION 1,218 (76.51%) 374 (23.49%)	
CLICK HERE FOR HEALTH ASSESSMENT DATA	FAMILY UNIT MEMBERS HEAD OF HOUSEHOLD		233 114

NON-HEAD OF HOUSEHOLD

119